Vinyl Wrap Course





- Accredited by ACCSC (Accrediting Commission of Career Schools and Colleges)
- ACCSC is a recognized accrediting agency by the U.S. Department of Education
- Approved by The Department of Education in the State of New Jersey
 - Approved by The Department of Military & Veteran Affairs
 - Approved by The Department of Workforce & Labor

Why do you want to take this training?

- O Do you want to start your own business?
- O Do you want to wrap your own cars?
- O Do you want to take a class that is all hands-on?
- O Do you want to expand your current business?
- O Do you want to hire new employees?

Schedule (80 Hours Total) 95% Hands on Training

- Full Time Class is 2 Weeks Long: Monday to Friday 9am to 5pm
- Evening Class is 8 Weeks Long: Monday, Tuesday, and Wednesday 6pm to 9pm
- OSaturday Class is 10 weeks Long: Saturday 9am to 5:00pm

Start by learning:

- Segment 1
 - Proper Shop Setting and Work Environment
 - Communicating with the Customer
 - Selecting Wraps and Styles
 - O Film Types and Data Sheets
 - Film Distributors
 - Vehicle Inspections
 - Tools
 - Cleaning Solutions
 - O Taking the Vehicle Apart





Wrapping Flat Surfaces

- Taking Proper Measurements
- Calculate Cost of the material for the job
- Wrapping a Hood
- Wrapping Corners
- Wrapping a Roof
- Removing Antennas
- Removing Headliners
- Removing Sunroof
- Proper Heat Application





Wrapping Doors

- Taking Measurements
- Removing Mirrors
- Removing Door Handles
- O Different Types of Door Handles
- Applying the Film
- O Applying Heat





Wrapping Trunk and Fenders

- Removing Emblems
- Removing Key Cylinder
- Removing Wings
- Proper Cleaning of Fender
- Proper Cleaning of Wheel Wells
- O Heat Application






Curved Surfaces


- O Applying Heat Properly
- O Do not overstretch the vinyl
- O Helmets
- O Avoid Bubbles
- Avoid Fingers
- O Correct your mistakes





Bumpers

- Removing the Bumpers
- O Using the right tools
- Removing Grills and Lights
- Applying the Wrap
- Proper Heating Techniques







Styling Ideas


- Using Knifeless Tape
- Making Straight Lines
- Creating Multiple Stripes
- Make Curves, pinstripes
- Use it to close gaps
- Custom Logos
- Custom Curves
- Custom Stripes








Chrome and Paint Protection Film







Hands on Practice













Sales and Customer Service

- Where to buy the materials?
- Where to buy tools?
- O How much to charge for certain jobs?
- Tier Pricing
- O Duration of Jobs
- Planning and Designing a work area
- Final Hands-on Test: wrapping a mirror
- Final Written Test
- Final Grade for Wrapping a Car